# **Symmetrical Horn Carrier Class Gen 2**

## HORN ANTENNA WITH N-FEMALE CONNECTORS

Symmetrical Horn CC Antennas Gen2 offer unique RF performance in a compact package. Scalar horn antennas have symmetrical main beam with identical beam width in Vertical and Horizontal plane. Exceptionally small side lobes ensure remarkable interference suppression. HG3-CC Gen2 Antennas are ideal for coverage of areas with clients close to the installation site, where null zone issues exist. High density AP clusters and radio co-location is made possible due to unique radiation patterns and compact size.

Symmetrical Horn CC Antennas Gen2 feature multiple improvements of RF performance and design, namely, optically lighter body and significantly improved bracket. Radome is made of more resistant material, and all of HG3-CC Gen2 antennas use only two radome sizes. HG3-CC Gen2 antenna is equipped with N-female connectors.

#### **TECHNICAL DATA**

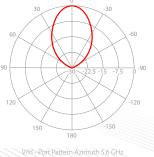
Radio Connection	2x N Female Bulkhead Connector					
Antenna Type	Horn					
Materials	UV Resistant polycarbonate, Polypropylene, Aluminium, Zinc, Stainless Steel					
Enviromental	IP55					
Flame Rating	UL 94 HB					
Pole Mounting Diameter	30-80 mm					
Temperature	-30°C to +55°C (-22°F to +131°F)					
Wind Survival	160 km/hour					
Wind Loading	44 N at 160 km/hour					
Mechanical Tilt	± 25°					
Weight	2.3 Kg / 5 lbs – single unit 3.6 Kg / 7.9 lbs – single unit incl. package 18.5 Kg / 40.6 lbs – carton (5 units)					
Single Unit	Retail Box: 41.2 × 27.7 × 23.4 cm					
5 Units	Carton Box: 119 x 30 x 44 cm					

#### PERFORMANCE

Frequency Range	5180 - 6400 MHz				
Gain	16.2 dBi				
Azimuth/Elevation BW -3 dB	H 27° / V 27°				
Azimuth/Elevation BW -6 dB	H 40° / V 40°				
Front-to-Back Ratio	35 dB				
VSWR Max 5180-5850 MHz	1.6				
VSWR Max 5850-6400 MHz	1.9				
Polarization	Dual Linear H + V				
Impedance	50 Ohm				

### **AZIMUTH PATTERN**





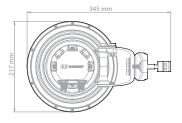
1/2 SYMMETRICAL HORN ANTENNAS Rev APR-2019

www.rfelements.com

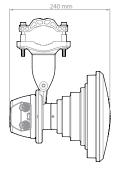
RF elements® and Connectorized Symmetrical Horn Antenna are trademarks of RF elements s.r.o., Humenne, Slovakia. All rights of respective trademark owners reserved. © RF elements 2019



#### **PRODUCT DIMENSIONS**

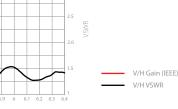


















### **3D RADIATION DIAGRAM**

SCALE: 30dBi COMPATIBLE WITH: ADOBE ACROBAT READER DC. NOT SUPPORTED ON MOBILE. USE MOUSE TO ROTATE THE DIAGRAM. SCROLL IN/OUT TO ZOOM IN/OUT

dBi

16.2 14.7	13.2	11.7	10.2	8.7	7.2	5.7	4.2	2.7	1.2	-0.3	-1.8	-3.3	-4.8	-6.3	-7.8	-9.3	-10.8 -1	2.3 <b>-</b> 13.8

FRONT	ВАСК	RIGHT	LEFT	UP	DOWN
2/2 SYMMETRICAL HORN ANTENNAS	5 Rev APR-2019		RF elements® and Twi		ements s.r.o., Humenne, Slovakia. tive trademark owners reserved.
www.rfelements.cor	n				© RF elements 2019